•••PEARL 72

-0



NEW PEARL 72 MAIN FEATURES

• 4 x En-suite double guest cabins plus crew cabin	 Hydraulic bath
 Forward master cabin with separate entrance 	 Hard top with t
 Full beam mid-ship second master cabin 	• Dixon Yacht De
• Tender & Jet ski garage	 Kelly Hoppen in
 Foredeck lounge 	 5 year warranty

- ning platform and fold down side platforms
- tilt and slide sunroof system
- esign exterior styling and naval architecture
- nterior design with choice of styles
- y





EXTERIOR


































INTERIOR














FORWARD MASTER CABIN





FORWARD MASTER CABIN



MASTER CABIN 2



MASTER CABIN 2



VIP CABIN



VIP CABIN



TWIN CABIN



HELM STATION WITH SIDE DOOR







DIMENSIONS:

Draft

Overall Length Maximum Beam Fuel capacity Water capacity Displacement

72'2" 18'10" 5'7" 954.67 UK gallons 209 UK gallons

21.99m 5.75m 1.70m 4340 litres 950 litres 52.8 tonnes

POWER:

Standard engine Optional engine Max speed (with MTU M96L) Cruising speed (with MTU M96L) Range at cruising speed

2 x MAN V12 1400HP 2 x MTU 10V2000 M96L 1600HP Up to 32 knots Up to 25 knots Up to 250 NM

Performance figures are given in good faith. The loading of the vessel and fouling to the hull, as well as sea state will have an effect on performance. For these reasons we can give no guarantee on performance or range estimations.



STANDARD FEATURES:

Design by Dixon Yacht design Interior design by Kelly Hoppen 4 x En-suite double guest cabins plus crew cabin Forward master cabin with separate entrance Full beam mid-ship second master cabin Tender & Jet ski garage Foredeck lounge

STANDARD EQUIPMENT:

Twin MAN 1400 HP engines on shaft drive Hydraulically operated bathing platform Crew Cabin 20.5 kW Kohler generator 15.5 HP Side Power Bow Thruster Garmin integrated navigation systems Teak decking to cockpit and bathing platform Flybridge bar with Sink, BBQ and Fridge Holding tank system Lewmar 24V anchor winch Humphree Interceptors with auto Trim assist

OPTIONAL EQUIPMENT:

MAN 1550 Engine Options. Hard top with sunroof Reverse cycle air-conditioning Hydraulic Passerelle Hydraulically operated side platforms Seakeeper SK18 Hydraulic Thrusters Side door Glendenning cable master



CUSTOMER CARE

THE PEARL PROMISE

Nobody does more to support you on your journey to Pearl ownership and beyond. Whatever you need to make the most of your Pearl experience, we'll always be on hand to advise and inspire.

AFTERSALES & SERVICE

At Pearl, we believe that the same level of care and attention you received during the purchasing process should remain throughout time as an owner. It's an ethos that runs through everything we do. One that ensures you have access to the support of a Pearl agent wherever you and your yacht reside.

DELIVERY

Delivery of a Pearl yacht is a unique event. A moment as rewarding as the experiences you will encounter. From the build slot, to the delivery date, we do everything possible to ensure a seamless transfer of ownership. All we ask is that you only reserve your Pearl after you have experienced the model first hand during a sea trial or factory visit.

FINANCE

Our experts are available to make the journey to ownership even more accessible. By introducing you to finance houses such as Lombard Marine, you will have the freedom to discuss a tailored financial package that best reflects your situation.



Each Pearl model benefits from an industry-leading comprehensive 5-Year Warranty, designed to safeguard your investment and give you absolute peace of mind long into the future.

5 YEAR WARRANTY



BOUTIQUE YACHT BUILDER SINCE 1998

www.pearlyachts.com