# •••PEARL 95

where a second with an a

0

D

-

0

a base of a way I taken a baselos



- Exterior design and naval architecture by world renowned Dixon Yacht Design
- Deep V hull provides exceptional comfort and seakeeping under power
- Excellent performance and manoeuvrability
- Foredeck lounge with seating, table and sun bathing areas
- Beach club with fold down buttresses
- Interior design by celebrated British designer Kelly Hoppen
- Three KH interior design styles pret-a-porter or create your own
- Huge main saloon with side opening patio doors
- Full beam owner's cabin on main deck with panoramic view
- Four or five guest cabin layout
- Top speed 28 knots, cruising range of 380 nautical miles
- Various power options available
- Five years comprehensive warranty

# INTRODUCING THE NEW PEARL 95



# • Awards winning design: best interior, best layout, overall innovation

### SUN DECK FORWARD

Lunch/dining for 8, bar with sink, fridge, icemaker, bbq, sun pads, C shaped sofa's

...

104- Mar

SUN DECK AFT Jacuzzi, sun pads, sun chairs, L shaped sofa

COCKPIT Alfresco dining for 8, bar with sink and cool box.

## **BEACH CLUB**

Bathing platform/teak deck, fold down buttresses. Tender or jet-ski garage, wet bar, hydraulic passerelle.

LOWER DECK Lobby, 3 or 4 en-suite cabins immersed with natural lights

11

N.F

SALOON L-shaped sofa, dining table for 8,

### PILOTHOUSE

AT STALL TO MERCE

RPH, glass bridge, integrated navigation/vessel control system

ALC: NO

### OWNERS CABIN

100

Full beam, 280° panoramic view, walk-in wardrobe, studio

# FOREDECK LOUNGE Seating and sunbathing area, tables, 4 masts cabana awning

### CREW QUARTER Captain's en-suite cabin plus 4 crew, dinette

opening patio doors to side decks



to watch the VIDEO and take a VIRTUAL TOUR

# EXTERIOR















BEACH PLATFORM





all and

. YTTERACTERSES



SUNDECK

-PEARL










FOREDECK LOUNGE




FOREDECK LOUNGE


# INTERIOR

























# OWNERS CABIN







# **PILOT HOUSE**






LOWER DECK




# **VIP CABIN**



TWIN CABIN



CREW QUARTER



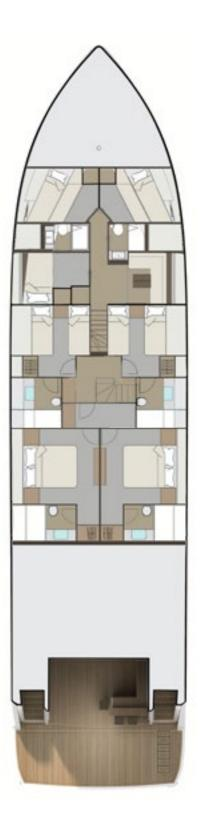












4 CABIN LAYOUT



# **DIMENSIONS:**

Overall Lenght	95'9"	29.22m
Hull Lenght	89'2"	27.20m
Maximum Beam	22'	6.70m
Draft	6'9"	2.06m
Fuel capacity	2200 UK gallons	10000 litres
Water capacity	350 UK gallons	1600 litres
Lightship Displacement		95 tonnes

# **POWER:**

Engine option 1	2 x CAT C32 1925hp
Engine option 2	2 x MTU 16V M96 2400hp
Engine option 3	2 x MTU 16V M96L 2600hp
Max speed	Up to 28 knots
Cruising speed	Up to 18 knots
Range at cruising speed	Up to 380 NM

Performance figures are given in good faith. The loading of the vessel and fouling to the hull, as well as sea state will have an effect on performance. For these reasons we can give no guarantee on performance or range estimations.

# STANDARD FEATURES:

Opening patio doors to side decks Hydraulic passerelle Electrically operated patio door 2 x 20kW generators Reverse cycle air-conditioning Glendinning cable master Teak cockpit, flybridge and side decks Twin holding tank system Laundry by Miele Galley appliances by Miele LED TVs throughout Cockpit wet bar with sink and cool box Central vacuum system Galley by Siematic Integrated audio and video system Full external cover set Pearl crockery, cutlery and towel suite

- Full beam owner's cabin on main deck with panoramic view
- Beach club/garage with fold down buttresses
- Foredeck lounge with seating and sunbathing areas
- Hydraulically operated bathing platform
- Glass bridge with integrated navigation and vessel control systems
- Flybridge bar with sink, BBQ, fridge, ice maker



# CUSTOMER CARE

# THE PEARL PROMISE

Nobody does more to support you on your journey to Pearl ownership and beyond. Whatever you need to make the most of your Pearl experience, we'll always be on hand to advise and inspire.

# **AFTERSALES & SERVICE**

At Pearl, we believe that the same level of care and attention you received during the purchasing process should remain throughout time as an owner. It's an ethos that runs through everything we do. One that ensures you have access to the support of a Pearl agent wherever you and your yacht reside.

# DELIVERY

Delivery of a Pearl yacht is a unique event. A moment as rewarding as the experiences you will encounter. From the build slot, to the delivery date, we do everything possible to ensure a seamless transfer of ownership. All we ask is that you only reserve your Pearl after you have experienced the model first hand during a sea trial or factory visit.

# FINANCE

Our experts are available to make the journey to ownership even more accessible. By introducing you to finance houses such as Lombard Marine, you will have the freedom to discuss a tailored financial package that best reflects your situation.



# **5 YEARS WARRANTY**

At Pearl, we believe that the same level of care and attention you received during the purchasing process should remain throughout time as an owner. It's an ethos that runs through everything we do. One that ensures you have access to the support of a Pearl agent wherever you and your yacht reside.



BOUTIQUE YACHT BUILDER SINCE 1998

www.pearlyachts.com